

Technical data sheet

24.01.2017 (Version 1)

Marine diesel engine D2676LE461 ()

Performance data ¹

Rated power	147	kW
Rated power	200	PS
Speed	1800	rpm
Bore	126	mm
Stroke	166	mm
Displacement	12,42	liter
Rated torque	780	Nm
Maximum torque	900	Nm
at speed	700-1600	rpm
Compression ratio [ε]	17,0	:1
Mean effective pressure	7,89	bar
Mean piston speed	9,96	m/s



Consumption data ¹

Specific fuel consumption ²	221	g/kWh
Absolute fuel consumption ²	39	l/h
Lowest fuel consumption ³	218	g/kWh

The engine illustrated may not entirely be identical to production standard engine

Engine description

Operation profile	unlimited operating hours per year at a maximum of 100 % of time at full load
Construction	four-stroke marine diesel engine, direct injection, SAE 1 flywheel housing
Cylinders	6 cylinders in line, single cylinder heads with wet replaceable cylinder liners
Air system	single-stage turbocharger with charge air intercooler
Cooling system	seawater cooled charge air cooler and plate heat exchanger by rubber impeller pump
Oil system	force-feed lubrication by gear pump, lubricating oil cooler in cooling water circuit of the engine
Fuel system	Common Rail injection system with high pressure pump and EDC control, fuel to DIN EN 590
Auxiliary PTO	PTO for hydraulic pump 16 cm ²
Alternator	three-phase generator with rectifier and transistorized governor, 28 V, 110 A
Starting system	solenoid operated electric starter, 24 V, 5.5 kW
Service	oil change interval 600 operating hours, average TBO 18.000 operating hours
Classification	DNV-GL, RINA, LRS, BV, ABS, CCS

Exhaust status IMO Tier II, 97/68/EC

Printed by :

Date: 26.01.2017

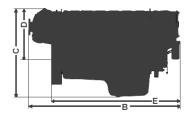
¹ values at rated power

² Tolerance +5% according to ISO 3046, diesel fuel to DIN EN 590

³ values on propeller curve

D2676LE461 ()





Combustion parameters ¹

Intake air temperature (max.)	45	°C
Intake air vacuum (min/max)	30/60	mbar
Intake air volume flow	990	m³/h

Exhaust gas temperature	310	°C
Exhaust gas volume flow	1910	m³/h
Exhaust gas mass flow	1120	kg/h
Exhaust back pressure (min/max)	20/80	mbar

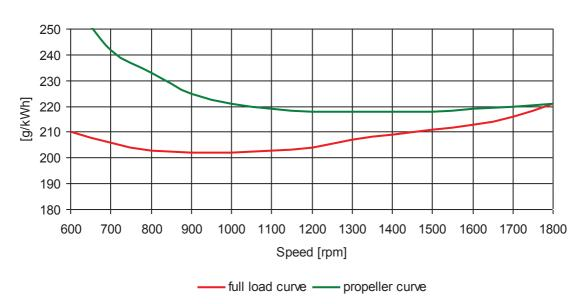
Heat balance 1

Exhaust gas heat	100	kW
Cooling water heat	90	kW
Intercooler heat	30	kW
Radiation heat	26	kW

Noise emission 1

Engine surface noise (Lwa)	dE	3(A)
Free exhaust noise (Lwa)	dE	3(A)

Specific fuel consumption²



- < The rated power is based on reference conditions according to ISO 3046-1 (2002) >
- < Intake air temperature, max. 45°C | sea water temperature, max. 32°C >
- < Barometric pressure 1000 mbar | air humidity 60% >
- < Exponent for propeller curve 3 >
- < Engine specifications are subjected to change without prior notice >

Date: 26.01.2017

¹ values at rated power

² Tolerance +5% according to ISO 3046, diesel fuel to DIN EN 590

³ values on propeller curve



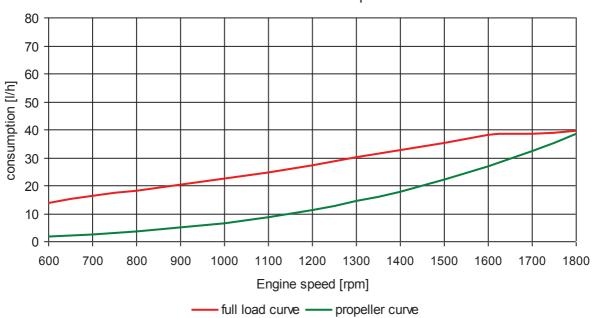
Engine curves

24.01.2017 (Version 1)

D2676LE461 (147kW@1800rpm) ()







- < The rated power is based on reference conditions according to DIN ISO 3046-1 (2002) >
- < Exponent for propeller curve 3 >
- < Engine specifications are subjected to change without notice >

Marine Sales Engineering (Nussbeck)

page 1 of 1

Date: 26.01.2017

¹ Tolerance +5% according ISO 3046, diesel fuel to DIN EN 590